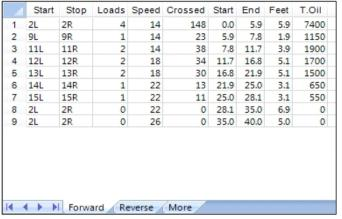
SSS-San-Gottardo-40(50ul)




50 uL Oil Pattern Distance: 40 Feet **Reverse Brush Drop:** 30 Feet Oil Per Board: **Forward Oil Total:** 14.85 mL **Reverse Oil Total:** 10.3 mL **Volume Oil Total:** 25.15 mL Forward Boards Crossed: 297 Boards 206 Boards 503 Boards **Reverse Boards Crossed: Total Boards Crossed:**

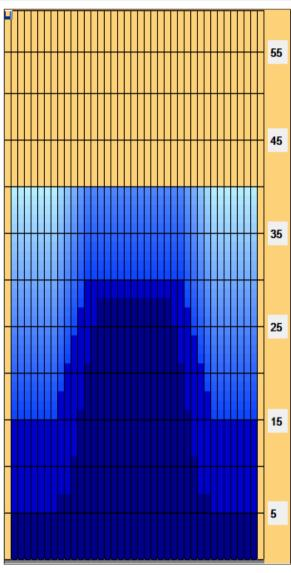


2 13L 13R 1 22 15 30.0 26.9 -3.1 750 3 12L 12R 1 22 17 26.9 23.8 -3.1 850 4 11L 11R 1 22 19 23.8 20.7 -3.1 950 5 10L 10R 1 22 21 20.7 17.6 -3.1 1050 6 9L 9R 1 18 23 17.6 15.1 -2.5 1150 7 2L 2R 3 18 111 15.1 7.5 -7.6 5550		Start	Stop	Loads	Speed	Crossed	Start	End	Feet	T.Oil
3 12L 12R 1 22 17 26.9 23.8 -3.1 850 4 11L 11R 1 22 19 23.8 20.7 -3.1 950 5 10L 10R 1 22 21 20.7 17.6 -3.1 1050 6 9L 9R 1 18 23 17.6 15.1 -2.5 1150 7 2L 2R 3 18 111 15.1 7.5 -7.6 5550	1	2L	2R	0	30	0	40.0	30.0	-10.0	0
4 11L 11R 1 22 19 23.8 20.7 -3.1 950 5 10L 10R 1 22 21 20.7 17.6 -3.1 1050 6 9L 9R 1 18 23 17.6 15.1 -2.5 1150 7 2L 2R 3 18 111 15.1 7.5 -7.6 5550	2	13L	13R	1	22	15	30.0	26.9	-3.1	750
5 10L 10R 1 22 21 20.7 17.6 -3.1 1050 6 9L 9R 1 18 23 17.6 15.1 -2.5 1150 7 2L 2R 3 18 111 15.1 7.5 -7.6 5550	3	12L	12R	1	22	17	26.9	23.8	-3.1	850
6 9L 9R 1 18 23 17.6 15.1 -2.5 1150 7 2L 2R 3 18 111 15.1 7.5 -7.6 5550	4	11L	11R	1	22	19	23.8	20.7	-3.1	950
7 2L 2R 3 18 111 15.1 7.5 -7.6 5550	5	10L	10R	1	22	21	20.7	17.6	-3.1	1050
Annual Control of the	6	9L	9R	1	18	23	17.6	15.1	-2.5	1150
8 2L 2R 0 14 0 7.5 0.0 -7.5 0	7	2L	2R	3	18	111	15.1	7.5	-7.6	5550
	8	2L	2R	0	14	0	7.5	0.0	-7.5	0

Drop Brush In Reverse @ 35







Item	3L-7L:18L-18R	8L-12L:18L-18R	13L-17L:18L-18R	18L-18R:17R-13R	18L-18R:12R-8R	18L-18R:7R-3R
Description	Outside Track:Middle	Middle Track:Middle	Inside Track:Middle	MIddle: Inside Track	Middle:Middle Track	Middle:Outside Track
Track Zone Ratio	3	1.91	1.03	1.03	1.91	3

